

Country Analysis Brief: Sudan and South Sudan

Last Updated: March 20, 2024

Next Update: March 2026

The U.S. Energy Information Administration (EIA), the statistical and analytical agency within the U.S. Department of Energy (DOE), prepared this report. By law, our data, analyses, and forecasts are independent of approval by any other officer or employee of the U.S. Government. The views in this report do not represent those of DOE or any other federal agencies.	

i

Overview

Table 1. Sudan's energy overview, 2021

	Crude oil and other petroleum liquids	Natural gas	Coal	Nuclear	Hydro	Renewables and other	Total
Primary energy consumption (quad)	0.27	0.00	0.00	0.00		0.09	0.36
Primary energy consumption (%)	75%	0%	0%	0%		25%	100%
Primary energy production (quad)	0.12	0.00	0.00	0.00		0.09	0.21
Primary energy production (%)	58%	0%	0%	0%		42%	0%
Electricity generation (TWh)	6.4	1 6	0.00	0.00	10.00	0.14	16.60
Electricity generation (%)	39	%	0%	0%	60%	1%	100%

Data source: U.S. Energy Information Administration, International Energy Statistics database

Note: EIA aggregates hydroelectricity and renewables as *renewables and other* for primary energy production and consumption, and it aggregates crude oil and other petroleum liquids and natural gas as *fossil fuels* for electricity generation. Quad=quadrillion British thermal units, TWh=terawatthours

Table 2. South Sudan's energy overview, 2021

	Crude oil and other petroleum liquids	Natural gas	Coal	Nuclear	Hydro	Renewables and other	Total
Primary energy consumption (quad)	0.03	0.00	0.00	0.00		0.00	0.03
Primary energy consumption (%)	100%	0%	0%	0%		0%	100%
Primary energy production (quad)	0.29	0.00	0.00	0.00		0.00	0.29
Primary energy production (%)	100%	0%	0%	0%		0%	100%
Electricity generation (TWh)	0.5	56	0.00	0.00	0.00	0.01	0.57
Electricity generation (%)	98	%	0%	0%	0%	2%	100%

Data source: U.S. Energy Information Administration, International Energy Statistics database

Note: EIA aggregates hydroelectricity and renewables as *renewables and other* for primary energy production and consumption, and it aggregates crude oil and other petroleum liquids and natural gas as *fossil fuels* for electricity generation. Quad=quadrillion British thermal units, TWh=terawatthours

• Sudan has had two civil wars since it gained independence in 1956. The second civil war ended in 2005 and led to the Comprehensive Peace Agreement (CPA) between the Sudanese government and the rebel factions in the southern region. The CPA established guidelines for oil revenue sharing and a timeframe to hold a referendum for independence of the South. The southern region overwhelmingly voted for secession, and in July 2011, South Sudan became an independent nation, separate from Sudan. The secession of South Sudan significantly affected Sudan's economy because Sudan lost 75% of its oil reserves to South Sudan. Sudan and South Sudan's oil sectors play a vital role in both economies and are closely linked to each other; most of the oil-producing assets are near or extend across their shared border. Since the split, oil production growth in Sudan and South Sudan has stagnated because of insufficient upstream investment and continued domestic political instability in both countries.¹

- Disruptions in oil production, disputes over oil revenue sharing, and lower oil prices have negatively affected both economies. Armed conflict in both countries has persisted in the post-referendum period because unresolved issues on domestic and interstate relations still linger. Both countries still contest some areas around the demarcated border established by the CPA. Disputes over the Abyei area and the Heglig oil field between the South Kordofan State in Sudan and the Unity State in South Sudan have been particularly contentious because these areas have strategic importance for the oil sector and have agricultural resources that both countries heavily use, adding another layer of complexity to the disputes.²
- In April 2023, armed conflict broke out in Khartoum, the Sudanese capital city, between the Sudanese Armed Forces (SAF), under the leadership of General Abdel Fattah al-Burhan (who is also the current leader of the military-led government), and the paramilitary Rapid Support Forces (RSF), under the leadership of Mohamed Hamdan Dagalo (also known as Hemedti). Both al-Burhan and Hemedti rose to power after the April 2019 military coup that removed the former Sudanese head of state Omar al-Bashir from power, but relations between the two deteriorated after al-Burhan dissolved the civilian transitional governing body in October 2021, extending his rule under a military-led government. As of January 2024, fighting between the two factions is still ongoing and has spread to other parts of the country, increasing the risk of shut-ins or damage to oil infrastructure that could reduce both Sudan's and South Sudan's crude oil production.³

Halā'ib Triangle Halā'ib EGYPT LIBYA Wādī Port Halfa' Sudan Red 18 Atbara CHAD Omdurman Kassala KHARTOUM? Wad Medani Obeid. Fasher Gedaret Jabal Küstî Nyala **ETHIOPIA** C.A.R. SOUTH SUDAN Ilemi DEM. REP. OF THE CONGO 300 km KENYA UGANDA

Figure 1. Map of Sudan

Data source: U.S. Central Intelligence Agency, CIA World Factbook-Sudan



Figure 2. Map of South Sudan

Data source: U.S. Central Intelligence Agency, CIA World Factbook-South Sudan

Petroleum and Other Liquids

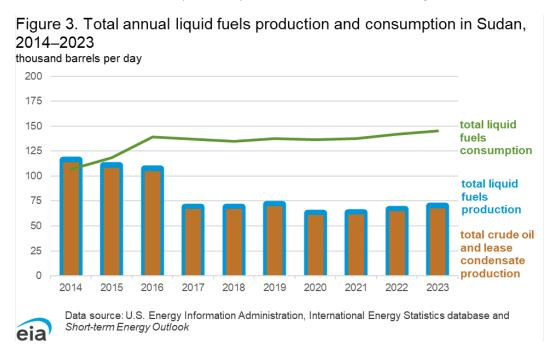
- Sudan and South Sudan collectively held an estimated 5 billion barrels of proved crude oil reserves at the beginning of 2024, which was unchanged from the previous year.⁴
- Most of the crude oil in Sudan and South Sudan is produced in the Muglad Basin and Melut Basin. Sudan and South Sudan produce three different crude oil blends: Dar, Nile, and Fula. The Dar and Nile blends are the two main crude oil grades used for export and domestic consumption. The Dar blend is a heavy crude oil with a low sulfur content. It also has a high total acid number (TAN) and has corrosive qualities that can make it difficult for refiners to process. The Dar blend is produced at Blocks 3 and 7 in the Melut Basin, which is controlled by South Sudan. The Nile blend is a medium, waxy crude oil produced in the Muglad Basin at Blocks 1, 2A, 2B, 4, and 5A; its crude oil characteristics make it a relatively more attractive blend to refiners because of its high fuel and gasoil yields. The Fula blend is a highly acidic crude oil produced in the Muglad Basin at Block 6 and is processed for domestic use (Table 3).⁵

Table 3. Selected crude oil grades produced in Sudan and South Sudan

Crude oil grade	API gravity number (degrees)	Sulfur content (percentage)
Dar	26.4	0.12%
Fula	21.0	0.14%
Nile	32.8	0.05%

Data source: McKinsey & Company Energy Insights, Sudan government ministry

• Sudan produced an average of about 70,000 barrels per day (b/d) of total liquid fuels in 2023, and South Sudan produced an average of about 149,000 b/d. Sudan's total liquid fuels production has steadily and significantly declined over the past decade because upstream exploration and development has been lacking in the country. Growth in South Sudan's total liquid fuels production has been relatively flat, averaging about 153,000 b/d over the past decade. Both Sudan and South Sudan are seeking to attract investor interest through ongoing or upcoming upstream licensing rounds, but whether the rounds will attract sufficient upstream investment to boost total liquid fuels production remains unclear (Figures 3 and 4).⁶



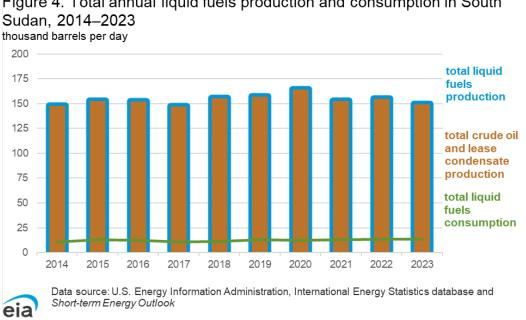


Figure 4. Total annual liquid fuels production and consumption in South

- In December 2022, Petronas announced that it had entered a share repurchase agreement with Savannah Energy, enabling Petronas to divest its entire South Sudan oil and natural gas asset portfolio to Savannah Energy once the transaction is completed. Petronas will reportedly relinquish its working interests in three joint operating companies (Greater Pioneer Operating Company, Dar Petroleum Operating Company, and Sudd Petroleum Operating Company) for up to \$1.25 billion.7
- Sudan has three oil refineries and three topping plants (smaller, less complex refineries). However, most of these facilities have either been shut in or decommissioned; only the al-Jaili refinery, which is the country's largest refinery and is approximately 45 miles north of Khartoum, and the El-Obeid topping plant are currently operating. Furthermore, the operational status of the al-Jaili refinery is unclear because violent clashes between the ruling governmentaligned SAF and the paramilitary RSF over control of the refinery broke out in 2023, and damage to facilities at the refinery have been reported.8
- In South Sudan, the refinery at Bentiu finished construction and began commercial operations in 2021. The refinery at Bentiu can produce diesel, gasoline, and heavy fuel oil from domestic crude oil, enabling the country to meet some of its consumption needs and raising the possibility of exporting petroleum products regionally. South Sudan plans to construct other refineries to increase the country's refining capacity and reduce the need for imported petroleum products, but the timeline for the construction of these refineries is unclear (Table 4).9

Table 4. Oil refineries in Sudan and South Sudan

Country	Refinery	Operator	Nameplate capacity (thousand barrels per day)
	Khartoum (al-Jaili)	CNPC/Sudapet	100
Sudan	Port Sudan	Sudapet	22
	El Obeid	Sudapet	10
	Shajirah	Concorp	10
	Abu Gabra	Sudapet	2
South Sudan	Unity State	Safinat	
	(Bentiu)	(Russia)/Nilepet	10

Data source: Fitch Solutions Country Risk & Industry Research, African Development Bank

Natural Gas

- Sudan and South Sudan collectively held an estimated 3 trillion cubic feet of proved natural gas reserves at the beginning of 2024, which was unchanged from the previous year.¹⁰
- Neither Sudan nor South Sudan produces or consumes any natural gas.

Coal

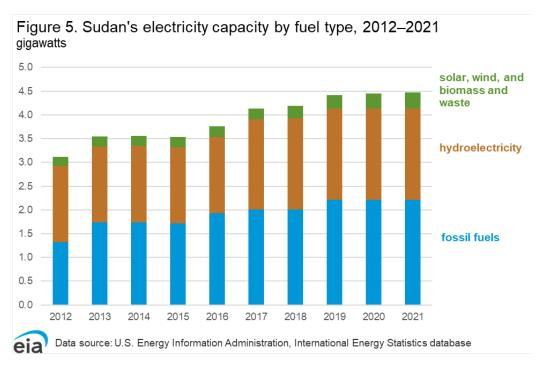
• Neither Sudan nor South Sudan produces or consumes any coal.

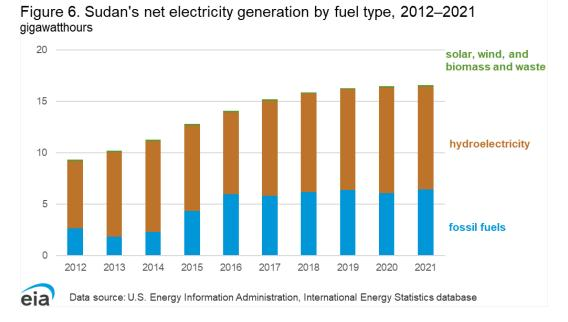
Electricity

Sudan

- Total installed generation capacity in Sudan was 4.5 gigawatts (GW) in 2021. About half of the capacity was from fossil fuel sources, about 43% from hydroelectricity, and the remainder (57%) from renewable energy sources such as solar and biomass. Total electricity generation in Sudan was 16.6 billion kilowatthours (kWh) in 2020, of which 60% was generated by hydropower (Figures 5 and 6).¹¹
- Sudan's transmission and distribution network provides services to the country's major demand centers, such as Khartoum, and is largely concentrated in the more populous eastern part of the country, a relatively small geographic area. Transmission and distribution of electricity is limited, particularly in the rural areas in western Sudan.¹²
- Although power generation has continued to grow in the post-independence era, only about 62% of Sudan's population had access to electricity in 2021, according to the latest estimates from the World Bank. However, urban populations have substantially more access (84%) than rural populations (49%). People who are not connected to a grid use biomass or diesel-fired generators to meet their electricity needs.¹³
- Hydroelectricity in Sudan is generated from a number of large-scale hydropower plants in the south (Roseires and Sennar), the north (Merowe), and the Upper Atbara and Seteit rivers in the

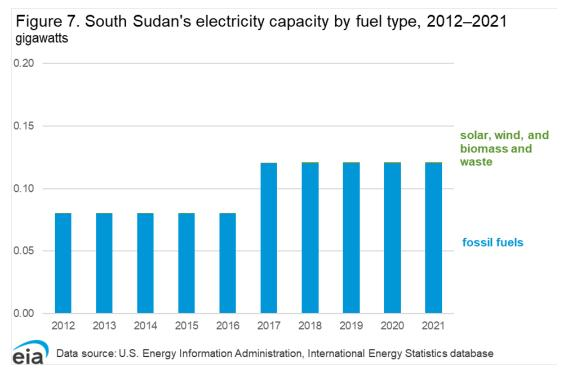
- east (Rumela and Burdana). The Rumela and Burdana dams were brought on line in 2018, providing an additional 320 megawatts (MW) of power generation capacity. 14
- The government of Sudan has sought to diversify its power portfolio mix and has prioritized
 thermal power investments in recent years. The government is reportedly planning to build
 additional thermal power generation units at Garri (El-Jaili) and at Port Sudan that could
 collectively provide almost 1 GW of generation capacity, but the completion date for
 construction of the additional power units is unclear.¹⁵
- Sudan has significant wind and solar energy resources that are largely untapped. According to a
 World Bank study, Sudan has significant wind power potential along its coast on the Red Sea and
 in the Northern State. Sudan also has solar power potential, but renewable power tends to be
 small in scale and used for off-grid solutions.¹⁶

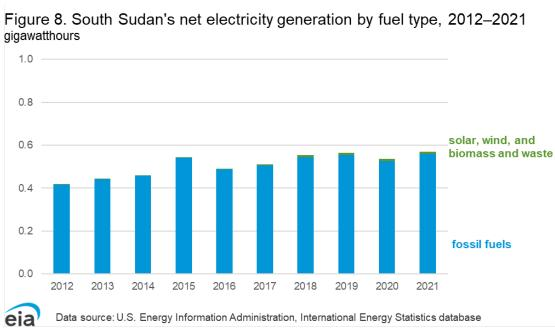




South Sudan

- Total installed generation capacity in South Sudan was 0.12 GW in 2021. Nearly all of the capacity was from fossil fuel sources, and a marginal amount was from solar power sources.
 Total electricity generation in South Sudan was 0.6 billion kWh in 2021, nearly all of which was from fossil fuel sources (Figures 7 and 8).¹⁷
- South Sudan has one of the lowest electrification rates in the world; only 8% of its population had access to electricity in 2021, according to the latest estimates from the World Bank. Those connected to the power network experience frequent blackouts or forced load shedding, which makes standby generators necessary to meet electricity needs.¹⁸
- In June 2023, the governments of Uganda and South Sudan signed an agreement to allow South Sudan to import electric power from Uganda, and feasibility studies to construct an interconnector transmission line between the two countries is currently underway. The proposed transmission project would enable Uganda to supply electricity to Kaya and Nimule, two of South Sudan's towns near the Uganda border and would help address the serious lack of access to electricity in the remote and rural areas of South Sudan.¹⁹



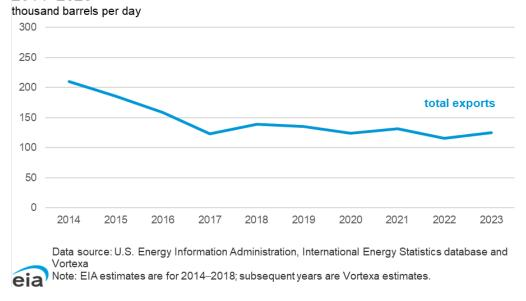


Energy Trade

Sudan and South Sudan exports are primarily the Nile and Dar blends going to markets in Asia.
 Crude oil is exported from Port Sudan to Asia via the Bab el-Mandeb Strait. Given the lack of alternative transit routes, Bab el-Mandeb is a strategically important chokepoint where any blockages or closures could lead to significant increases in shipping time and costs.²⁰

Sudan and South Sudan averaged about 145,000 b/d of crude oil exports between 2014 and 2023, according to estimates by Vortexa and EIA. Total crude oil exports from Sudan and South Sudan have declined over the past decade as a result of lower overall production from both countries. Sudan and South Sudan import virtually no crude oil because current production meets domestic demand (Figure 9).²¹

Figure 9. Sudan's and South Sudan's total annual exports of crude oil, 2014–2023



• According to Vortexa, Sudan and South Sudan exported about 125,000 b/d of crude oil in 2023. The United Arab Emirates was the top destination country by volume, accounting for nearly half of total exports from the two countries. Malaysia was the second-highest destination by volume, importing about 26,000 b/d of Sudan's and South Sudan's crude oil in 2023. China and Singapore both imported about 15,000 b/d each in the same year. However, the volumes that were exported to Singapore likely ended up elsewhere because Singapore is a significant transshipment area for global crude oil trade (Figure 10).²²

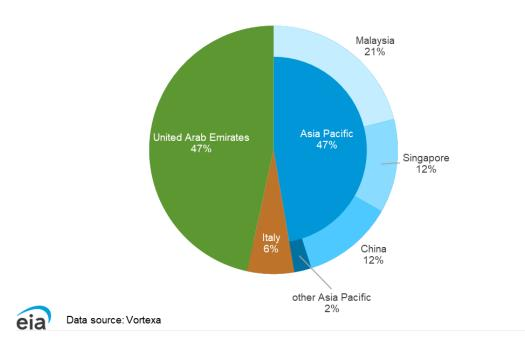


Figure 10. Sudan's and South Sudan's crude oil and condensate exports by destination, 2023

 Neither Sudan nor South Sudan participate in any natural gas or coal trade and so, have no imports or exports.

¹ "U.S. Relations with Sudan," U.S. Department of State, Bureau of African Affairs U.S. Bilateral Relations Fact Sheet, Match 31, 2017, accessed 12/26/2017. Also, "The Sudan—South Sudan Agreements: A Long Way to Go," Conflict Risk Network, United to End Genocide, October 2012.

² "Abyei: Simmering Tensions Show No Signs of Abating," *ReliefWeb, July 27, 2017,* accessed 10/2/2017. Also, Joshua Craze. "Contested Borders: Continuing Tensions over the Sudan-South Sudan Border," *Small Arms Survey,* HSBA working paper No. 34, November 2014, pg. 15–17, 40–50.

³ Susan Stigant and Elizabeth Murray, "After Bashir, a New Dawn in Sudan? (Part 1)," United States Institute of Peace, April 17, 2019. Maria J. Stephan, et al. "After Bashir, a New Dawn in Sudan? (Part 2)," United States Institute of Peace, April 17, 2019. "Reversing Sudan's Dangerous Coup," Statement by International Crisis Group, October 26, 2021. Susan Stigant, "In Sudan, a Narrow Opportunity to Get the Democratic Transition Back on Track," United States Institute of Peace, July 7, 2022. "A Race against Time to Halt Sudan's Collapse," International Crisis Group briefing, June 22, 2023. "Time to Try Again to End Sudan's War," International Crisis Group statement, July 21, 2023. "Sudan's Calamitous Civil War: A Chance to Draw Back from the Abyss," International Crisis Group statement, January 9, 2024. Alex Rondos, "After Six Months of Civil War, What's the State of Play in Sudan?" United States Institute of Peace, October 19, 2023.

⁴ "Worldwide Look at Reserves and Production," *Oil & Gas Journal*, Worldwide Report [Table], December 4, 2023.
⁵ U.S. Energy Information Administration, "Crude oils have different quality characteristics," *Today in Energy*, July 16, 2012. McKinsey & Company, "Crude Grades," *McKinsey & Company Energy Insights*, accessed December 6, 2023. "South Sudan: Dar Blend," Energy Intelligence, June 1, 2021. "South Sudan: Nile Blend," Energy Intelligence, June 1, 2021. Angelia Sanders. "Sudan and South Sudan's Oil Industries: Growing Political Tensions," *Civil-Military Fusion Centre*, May 2012, accessed July 13, 2022. Mohamed Osman Khalil, "Processing of High TAN Crude Oil in Khartoum Refinery: a Unique Experience," UNCTAD presentation at 17th Africa OILGASMINE in Khartoum, November 23 – 26, 2015.

- ⁶ U.S. Energy Information Administration, International Energy Statistics database, accessed October 4, 2023. "Exploration Trends Report, January 2024," *Rystad Energy*, January 10, 2024.
- ⁷ Shadia Nasralla, ed. Kirsten Donovan, "Savannah Energy follows Chad deal with South Sudan acquisition," *Reuters*, December 12, 2022. Geetika Gupta and Mansi Anand, "PETRONAS announces exit from South Sudan as the NOC evaluates is international upstream portfolio," S&P Global Platts, *S&P Global Commodity Insights*, March 7, 2023.
- ⁸ "Sudan & South Sudan Oil & Gas Report Q1 2024," *Fitch Solutions Country Risk & Industry Research*, November 2023, pg. 18 19. "Sudanese army, RSF trade accusations over Khartoum refinery fire," *Sudan Tribune*, November 7, 2023. "Sudanese army, RSF trade barbs over Khartoum refinery destruction," *Sudan Tribune*, December 23, 2023. Khalid Abdelaziz, "How Sudan's paramilitary forces took parts of Khartoum, stormed army chief's quarters," *Reuters*, May 10, 2023.
- ⁹ "Sudan & South Sudan Oil & Gas Report Q1 2024," *Fitch Solutions Country Risk & Industry Research*, November 2023, pg. 20 21. "Bentiu Oil Refinery in South Sudan starts producing refined oil products," *Construction Review Online*, August 14, 2021. "South Sudan's Bentiu Refinery to Expand Regional Exports in Q3 2023," *Energy Capital & Power*, June 16, 2023.
- ¹⁰ "Worldwide Look at Reserves and Production," Oil & Gas Journal, Worldwide Report [Table], December 4, 2023.
- ¹¹ U.S. Energy Information Administration, International Energy Statistics database, accessed October 4, 2023.
- ¹² Kenta Usui, et al. "From Subsidy to Sustainability: Diagnostic Review of Sudan's Electricity Sector," The World Bank Group, June 30, 2019, pg. 21 23.
- ¹³ The World Bank Group, World Development Indicators database, accessed January 4, 2024. "Sudan & South Sudan Power Report Q2 2022," *Fitch Solutions Country Risk & Industry Research*, February 2022. "Private Sector-Led Economic Diversification and Development in Sudan," African Development Bank Group, Sudan Country Office, 2016, pg. 134.
- ¹⁴ Gregory B. Poindexter. "Sudan Inaugurates U.S. \$1.9 Billion Upper Atbara and Setit Dam Hydropower Project," www.hydroworld.com, February 2, 2017. "Twin Dam in Eastern Sudan: Rumela Dam on Upper Atbara and Burdana Dam on Setit," *Preserve the Middle Nile* (blog), April 24, 2012. "Sudan: Energy Profile," United Nations Environmental Programme, 2017. Kenta Usui, et al. "From Subsidy to Sustainability: Diagnostic Review of Sudan's Electricity Sector," The World Bank Group, June 30, 2019, pg. 15 16.
- ¹⁵ Kenta Usui, et al. "From Subsidy to Sustainability: Diagnostic Review of Sudan's Electricity Sector," The World Bank Group, June 30, 2019, pg. 19, 49. "Port Sudan power station," *Global Energy Monitor*, accessed January 5, 2024. "Garri power station," *Global Energy Monitor*, accessed January 5, 2024.
- ¹⁶ Kenta Usui, et al. "From Subsidy to Sustainability: Diagnostic Review of Sudan's Electricity Sector," The World Bank Group, June 30, 2019, pg. 19. "Sudan: Energy Profile," United Nations Environmental Programme, 2017.
- ¹⁷ U.S. Energy Information Administration, International Energy Statistics database, accessed October 4, 2023.
- ¹⁸ The World Bank Group, World Development Indicators database, accessed January 4, 2024. The African Development Bank. "Juba Power Distribution System Rehabilitation and Expansion Project—Appraisal Report," December 2013, pg. 1. "South Sudan: Energy Profile," United Nations Environmental Programme, 2017.
- ¹⁹ Okech Francis and Fred Ojambo, "South Sudan Plans High-Voltage Line to Get Power From Uganda," *BNN Bloomberg*, July 4, 2023. "Uganda, South Sudan Sign Power Trade Deal," *Energy Capital & Power*, June 30, 2023. "Uganda, South Sudan 308km power line back on track," *The East African*, June 28, 2023.
- ²⁰ U.S. Energy Information Administration, "World Oil Transit Chokepoints," July 25, 2017. Lejla Villar, Mason Hamilton, "Three Important Oil Trade Chokepoints are Located around the Arabian Peninsula," *Today in Energy*, August 4, 2017. Candace Dunn and Justine Barden, "Red Sea chokepoints are critical for international oil and natural gas flows," *Today in Energy*, December 4, 2023.
- ²¹ U.S. Energy Information Administration, International Energy Statistics database, accessed March 17, 2023. Vortexa trade flows database, accessed January 26, 2024.
- ²² Vortexa trade flows database, accessed January 26, 2024.